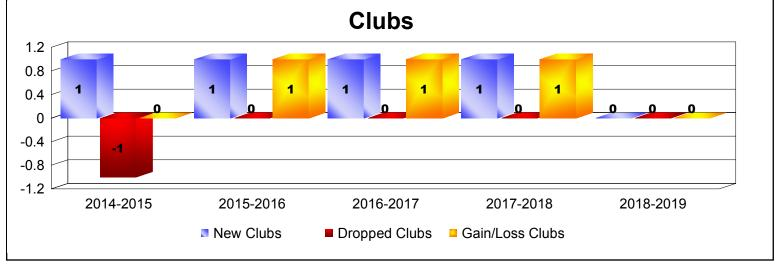
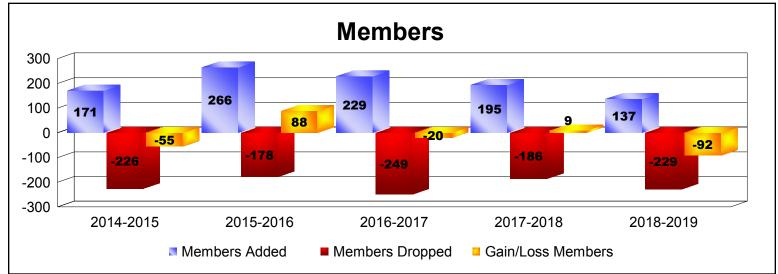
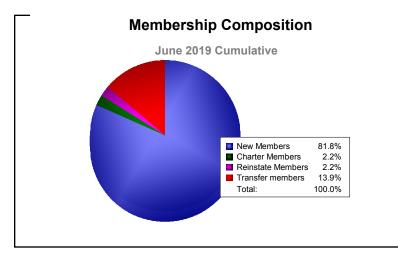
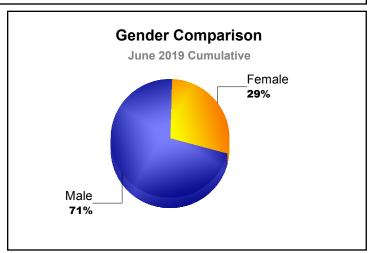
District 201V14 As of June 2019 Cumulative

Year	New Clubs	Dropped Clubs	Gain/ Loss Clubs	New Members	Charter Members	Reinstate Members	Transfer Members	Total Member Added	Total Members Dropped	Gain/ Loss Members
2014-2015	1	-1	0	126	23	3	19	171	-226	-55
2015-2016	1	0	1	168	81	7	10	266	-178	88
2016-2017	1	0	1	175	26	10	18	229	-249	-20
2017-2018	1	0	1	146	26	6	17	195	-186	9
2018-2019	0	0	0	112	3	3	19	137	-229	-92
Average	1	0	1	145	32	6	17	200	-214	-14









MBR0065 Page 1 of 1 10/3/2019 3:09:35PM